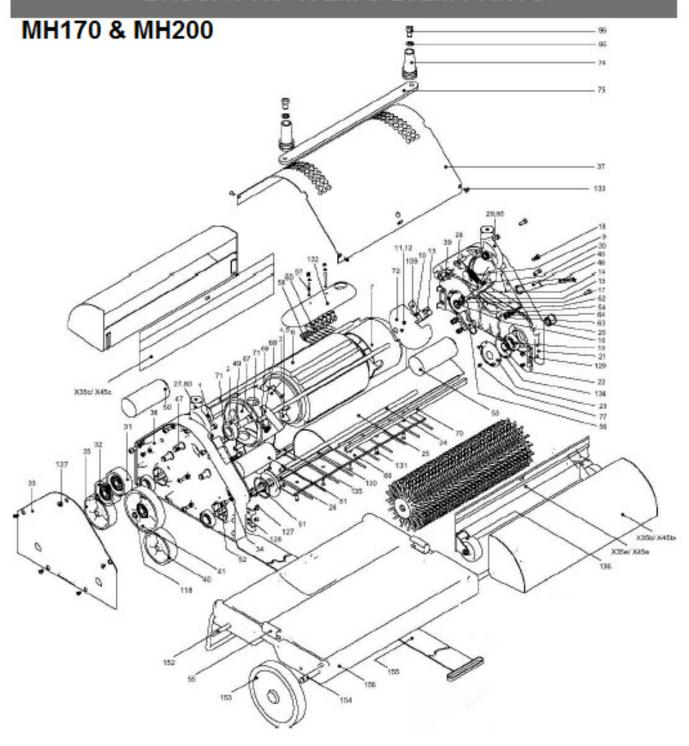
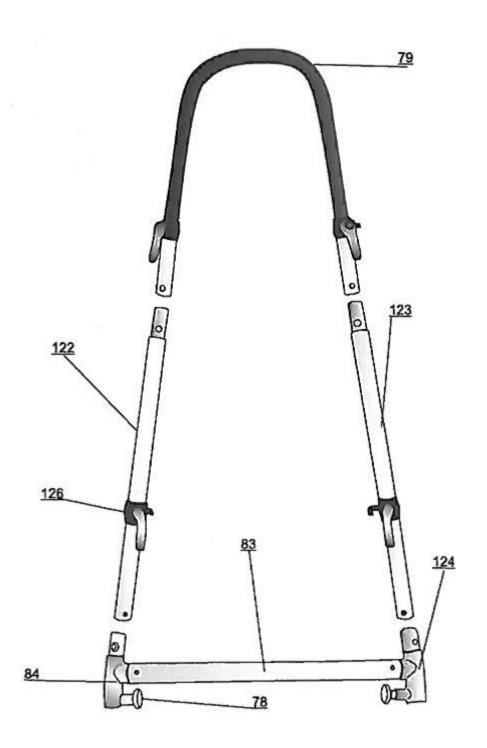
BRUSH PRO 17LM & 20LM PARTS














Parts - Brush Pro 17LM & 20LM

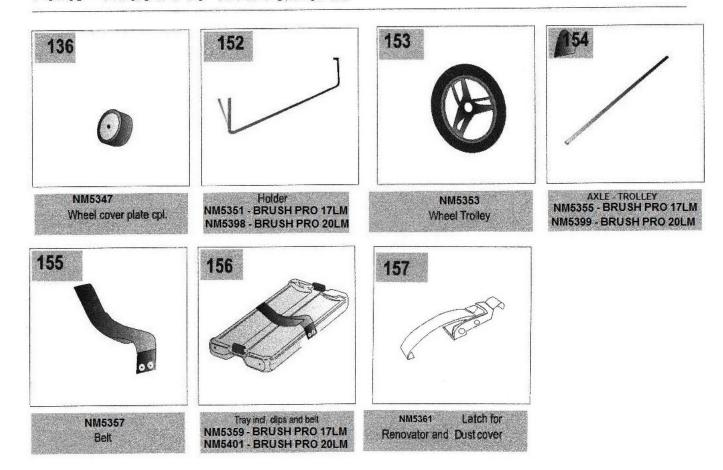


Parts - Brush Pro 17LM & 20LM



Parts - Brush Pro 17LM & 20LM





- X45B NM5409 Renovator Dirt Receptacles Brush Pro 20LM (Set of Two)
- $X45C-NM5411-Dust\ Cover\ without\ Wheels\ Brush\ Pro\ 20LM\ (One\ Only)$
- X45D NM5415 Transport Trolley Complete Brush Pro 20LM
- X45E NM5413 Dust Covers with Wheels Brush Pro 20LM (One Only)
- X35B NM5363 Renovator Dirt Receptacles Brush Pro 17LM (Set of Two)
- X35C NM5365 Dust Cover without Wheels Brush Pro 17LM (One Only)
- X35D NM5369 Transport Trolley Complete Brush Pro 17LM
- X35E NM5367 Dust Covers with Wheels Brush Pro 17LM (One Only)

G109 – NM5313 – Isolation Plate

G149 – NM5349 – Pig Tail Cable